

# Chapter 28 Marketing EHDI

Carrie Balian; & Rachel St. John, MD, FAAP

n thinking about what makes a successful Early Hearing Detection and Intervention (EHDI) program, marketing is probably not the first thing that comes to mind. However, effective marketing can be a powerful tool in helping an EHDI program reach as many providers and families as possible. Busy professionals may not be aware of the resources available through a community EHDI program, and using some basic marketing strategies can make a real difference. Important marketing concepts include:

- Understanding the provider perspective.
- Getting "buy-in."
- Developing and maintaining personal relationships.
- Developing slogans and branding.

For EHDI stakeholders looking to improve the success of their program, even taking advantage of one or two of these strategies may make a real difference in improving visibility and making meaningful connections.

# Understanding the Provider Perspective

Establishing relationships with medical home (primary care) providers in your community is essential. In order to engage your medical home provider as an ally, it is critical to understand how he/she functions on any given business day, and what kinds of time and work pressures are a factor. It is certainly not going to be an effective start to an EHDI partnership if you show up in a provider's office unannounced during the busiest clinical part of the workday!

Medscape is a popular web-based resource for physicians and health professionals and provides resources, such as peer-reviewed journal articles, activities for continuing medical education credit, the publication database from the National Library of Medicine, up-to-date medical news, and medication information. Medscape conducts an annual Physician Compensation Survey not only to learn more about physician earnings but

Effective marketing can be a powerful tool in helping an EHDI program reach as many providers and families as possible.





Parents can also be a valuable partner when trying to reach out to others. They have lived through the experience for which you want to create awareness.

their work environments and demands. In 2014, more than 24,000 physicians from 25 specialty areas responded to the survey. The results included the following data specifically concerning primary care physicians—who as medical home providers play a significant role in EHDI success:

- Fifty percent of primary care providers reported that on average they have less than 16 minutes per patient visit.
- Up to 35% of physicians reported needing more than 10 hours a week to complete paperwork and other nonpatient care administrative activities.
- Pediatricians are financially the third lowest compensated physicians among all reporting specialties.

The study data supported what most of us already are very much aware—that primary care physicians are extremely busy people in a very challenging field! Even lunch, which is often the only "break" in a physician's day, is often treated as a work catch-up period and very well may not be a full hour. One patient emergency can derail a provider schedule for the entire day. Having an appreciation for what physicians face in their work and acknowledging their time limitations can be very meaningful in supporting a strong relationship in EHDI.

There are some small things that can be done that can go a very long way in establishing a relationship with a busy healthcare provider. These are merely suggestions, and some strategies may work better with some providers. *Table 1* lists some ideas to consider.

#### Getting Buy-In

it's not who you know; it's who *they* know. Keep this in mind when you are networking and building your EHDI program. Look at the key players in your state who interact with children who have a hearing loss.

Obvious targets include:

- Audiologists
- Early interventionists
- Pediatricians
- Chapter champions (pediatrician representatives for the American Academy of Pediatrics [AAP] in EHDI)
- Birthing hospitals
- Parents

Consider those "outside of the box:"

- Parents-to-be
- Parents of school-age children
- WIC (Women, Infants, and Children) offices
- Early Head Start programs
- Parents as Teachers
- Midwives
- Perinatal care providers
- Perinatal network or hospital administrators
- Community health departments

There are two obvious targets—chapter champions and parents—who could potentially have the largest impact when creating buy-in of your program. A roster of current chapter champion pediatricians can be found at http://www.aap.org/en-us/advocacy-and-policy/aaphealth-initiatives/PEHDIC/Documents/EHDIChapterChampionsRoster.pdf

Make the most of your relationship with your chapter champion by sitting down with him or her and creating a plan. By working together to see what is feasible and what connections are already in place, everyone will have a clear vision of the tasks at hand and thus can facilitate more buy-in for your EHDI program.

Parents can also be a valuable partner when trying to reach out to others. They have lived through the experience for which you want to create awareness. Many parents want to see system improvements and have an attitude that they want to pay it forward. In Illinois, the EHDI program created partnerships with parent programs, such as the state chapter of Hands & Voices, to train parents to share EHDI resources and materials in person with local contacts.

#### Ideas to Help Establish a Relationship with a Busy Healthcare Provider

#### Going and seeing a provider in his/her office.

It is usually unrealistic for a provider to be able to leave the office even for a brief meeting, given that travel time has to be factored in to an already short break time. Meeting providers for a brief introductory visit in their

offices can make a tremendous difference in being able to access them during their busy work days.

#### Seeing a provider at a scheduled time that is convenient to them.

While the "drop-in" visit can be effective, some providers are significantly maxed out in their schedules and would potentially view an unscheduled visit as a real imposition. Consider speaking to the provider's scheduler and finding a time that is convenient to their office. Sometimes that is over the lunch break, but just as often it is not. Some providers schedule blocks of time on specific days for nonclinical activities, and a visit from you may fit into that time very nicely.

#### Bringing information directly to providers and staff.

Offices constantly are receiving huge quantities of information, such as fliers, mailers, informational brochures, DVDs, and email alerts. While your EHDI program, for example, may have a wonderful informational brochure, if it is simply dropped anonymously in the mail to an office, there is a fair chance that a

provider may only briefly look at it, if at all. Bringing important information directly to providers and talking about it for a few minutes makes the information personal and gives it meaning and context in relation to your program. Resist the urge to bring large quantities of brochures and fliers on your first visit. Instead, bring a

few samples of your most meaningful information, and find out what the providers would be interested in having more of in their office. You can always send out a mailing of requested information later on, and it will have a much better chance of ending up in a waiting room or on a provider's desk instead of in the trash!

#### Consider presenting at medical school Grand Rounds.

If you are comfortable with public speaking and looking for a platform that will get you the most "bang for your buck," look into presenting at a medical school pediatric Grand Rounds. Academic training programs have weekly Grand Rounds, which are a formal lecture that is traditionally attended by the entire department. It is a great way to access a large

number of providers at one time. Additionally, pediatric residents and students rotating through pediatrics also usually attend Grand Rounds, so it is an excellent opportunity to reach providers-in-training with current EHDI practices that are clinically relevant. Many academic hospitals post their Grand Rounds information

online, so a brief Internet search may be an easy way to obtain contact information for the medical program near you.



Photo courtesy of Sound Beginnings/Utah State University



Not every contact has to be made in person. EHDI programs have successfully communicated through list-serves, web-based trainings, and conference calls.

The goals of this partnership were to create EHDI awareness, educate parents about newborn hearing screening, and reach professionals in a nonthreatening way. By nonthreatening, we mean that parents are respected but not viewed in the same way as someone from public health. Parents can have just as much of an impact, because they speak from the heart, which creates a longer-lasting impression and one that hopefully will inspire actions to be taken rather than forcing action to occur. In the first wave of this partnership, 50 contacts were made to birthing classes, pediatricians, WIC offices, OB/ GYN offices, and doulas, to name a few. The responses from the providers were phenomenal—from follow-up phone calls requesting additional materials to implementation about the screening process into parent education classes.

*Table 2* takes a closer look at providers in the "outside of the box" category: Parentsto-be, Early Head Start programs, Parents as Teachers, and perinatal care.

Keep in mind that not every contact has to be made in person. EHDI programs have successfully communicated through list-serves, web-based trainings, and conference calls. Some list-serves, such as Wiggio, allow you to share and edit files; manage a group calendar; poll your group; post links; set up conference calls; chat online; and send mass text, voice, and email messages to your group members. Through such list-serves, you can keep separate lists for different groups. This can help you send targeted messages and keep everyone informed and involved.

Something that has worked quite well for the Illinois EHDI program is their use of web-based trainings. These trainings allow you to experience it once and then share over and over again. The most success has been found in trainings done with birthing hospitals. Trying to get everyone together for an in-person presentation or training may be difficult when shifts vary. Through webinars, staff have been able to share the recordings with everyone on the team, and the employees review it on their own time.

They can complete an online survey after they have watched the recording, which allows you to easily measure the success of the teaching and ensure that they are properly qualified to perform their job.

In Illinois, their parent program, "Guide By Your Side," offers free "conference calls for all" almost every month. The call starts by sharing events and opportunities that are happening throughout the state and is then followed by a specific topic presented

# Table 2 "Outside of the Box" Providers

#### Parents-to-Be

How do you reach parents-to-be? Some EHDI programs have exhibited at community baby showers, baby fairs, and also had their information distributed at parent education classes.

#### Early Head Start and Parents as Teachers

The beauty of Early Head Start programs is that they know their community and are located within the community, which makes them easily accessible and utilized by families. Early Head Start programs also understand the issues families are facing and have ideas of how EHDI programs can reach those families and overcome the hurdles that often create loss to follow-up. In addition, EHDI programs have shared that Early Head Start and Parents as Teachers programs are eager to collaborate with EHDI and are willing to brainstorm, provide solutions, and follow through on the collaboration.

#### **Preinatal Care Providers**

Perinatal care providers can help pre-teach parents-to-be and new parents, possibly lowering loss to follow-up. Again, use parents to reach out to these providers. The parents live in the neighborhoods these providers serve and count on for referrals. If the perinatal providers prove difficult to connect with, consider reaching out to the perinatal network or hospital administrators. These individuals are often the "keys to the car" and will help facilitate relationships and action plans.

Lack of timely diagnosis and support services can lead to significant life-long difficulties with cognitive, social, and emotional development. Tools that bring attention to these issues and are helpful to providers in their everyday practice can be particularly effective.

by a guest speaker. These conferences are recorded, so parents and professionals who are unable to make the call can listen to them at a later date. Consider having your program offer something like this as a benefit. You could start the call by giving updates, publicly recognizing programs that are on target with your EHDI goals, offer a challenge to be completed before the next call, and finish with a guest speaker.

Providers are very busy and have many important issues competing for their attention. There are several tools that can be used to highlight clinical aspects of EHDI that warrant provider attention. Many professionals are not completely aware of the fact that infants born with hearing loss can experience a "developmental emergency." That lack of timely diagnosis and support services can lead to significant life-long difficulties with cognitive, social, and emotional development. Tools that bring attention to these issues and are helpful to providers in their everyday practice can be particularly effective. Some examples of readily available tools are shown in Table 3.

#### Developing and Maintaining Personal Relationships

Establishing personal relationships with EHDI stakeholders is critical for ongoing success in the community. Providers are often overwhelmed with the amount of "anonymous" material they receive from drug companies, vendors, medical organizations, and agencies. Developing personal relationships with stakeholders (and their support staff) can sometimes mean the difference between being heard and being overlooked. Some foundations for developing strong relationships with providers:

 Ask what providers need in their practice. Providers do not operate by a universal set of rules. Each provider has very unique preferences and needs in terms of running a successful

- practice. By asking providers what is most helpful for them in their practice, you can provide them with useful information and help them feel supported by community resources at the same time. You will also use your materials most effectively and avoid wasting them where they are not needed.
- Diligent follow-up. Providers have often commented that they actually appreciate reminders over time regarding best practices. It is easy to give a one-time presentation or send materials to a provider once and then leave it at that. What eventually happens is that there is good compliance in the short-term, and then practices can fall off as more time elapses from the initial education. By planning to revisit providers at an interval and time that is desirable to everyone involved, information can be revisited, and updated information can be provided as it becomes available. You can also get good feedback from providers on return visits regarding if there have been any changes in their practice or if they have seen any differences in their outcomes with their screenings and diagnoses.

Other tools have been created and utilized by EHDI programs to serve as a reminder of EHDI action items or to support the relationships they have built. Some of these tools are included in *Table 4*.

# **Developing Slogans and Branding**

Research shows that first impressions form within 2 minutes, become "locked in" within 4, and that it can take six to eight subsequent interactions to overcome a bad first impression. Since first impressions can have such a profound impact on whether a relationship is established, it's important to look at how providers and families perceive you that "first time." The first impression that you typically make on families is most likely through a brochure or poster.

### **Examples of Readily Available Tools for Providers**

#### Checklists

#### Incidence Graph

#### **State Statistics**

Checklists are tools that medical home providers and families can use together to increase shared knowledge and support a "team" approach for caring for infants and children who are deaf or hard of hearing. Checklists are excellent ways to keep track of appointments, specialist providers, and recommended EHDI standards of care. The American Academy of Pediatrics (AAP), in collaboration with the National Center for Hearing Assessment and Management (NCHAM) and the National Association of Pediatric Nurse practitioners, has one such checklist designed for medical home providers who are taking care of deaf and hardof-hearing patients (see Figure 1). It can be downloaded at http://www. aap.org/en-us/advocacy-and-policy/ aap-health-initiatives/PEHDIC/ Documents/Algorithm2\_2010.pdf

NCHAM has compiled statistics that show the incidence of hearing loss compared with other common conditions in the newborn period. By far, the incidence of congenital hearing loss is the most common. Providers are often surprised to learn that at 3 in 1,000 live births. hearing loss is not a "low incidence" condition but is the most common condition of the newborn period. When providers become aware that the incidence is so common in their own practice, they are often motivated to increase their vigilance in monitoring and following EHDI guidelines. NCHAM has produced a presentation slide (see Figure 2) that can be shared with providers that directly compares congenital hearing loss with other common conditions, such as Down syndrome and cleft lip. The slide can also be downloaded as part of a Universal Newborn Hearing Screening update presentation at www.babyhearing.org/Audiologists/ presentation/NHS\_update\_09.ppt

State-level statistics can be very powerful in enlisting providers to invest in better EHDI practices. Providers are often not aware of the lost to follow-up/documentation issues occurring in their deaf and hard-of-hearing patient population. Honest state statistics can be very motivating in terms of more aggressive monitoring and compliance with EHDI guidelines. State EHDI coordinators usually have access to state statistics regarding EHDI tracking and follow-up. A list of current state EHDI coordinators can be found on the NCHAM website at www.infanthearing.org/status/ cnhs.html

#### EHDI Guidelines for Medical Home Providers

The AAP has published a flowchart for the 1-3-6 guidelines as they apply specifically to medical home providers. It includes the screening, diagnosis, and intervention guidelines, but also the Joint Committee on Infant Hearing highrisk indicators for close monitoring and follow-up. This can be extremely helpful for providers in terms of

increasing vigilance for both newborn hearing screening follow-up and monitoring of children who are at increased risk for developing late-onset hearing loss (see *Figure 3*). The flowchart can be downloaded at http://www.aap.org/en-us/advocacy-and-policy/aap-health-initiatives/PEHDIC/Documents/Algorithm1\_2010.pdf



Photo courtesy of Centers for Disease Control and Prevention

### Examples of Tools Created and Utilized by EHDI Programs

Roadmaps Crib Cards Videos

Through NICHQ (National Initiative for Children's Healthcare Quality) participation, many states have created EHDI roadmaps. In Illinois, they chose to create the map from the 3-6 perspective instead of the entire 1-3-6 model. This decision was made, because the intent is to distribute them to the providers who perform follow-up. Because the map had only the 3-6 perspective, it allowed more room to list resources and additional information (see Figure 4). The importance of the 1-3 perspective was not overlooked by Illinois. They also created a crib card to be utilized in the birthing hospital.

> 1-3-6 Rule

The goal behind the creation of the crib card was to create a keepsake for the family—something easy on the eyes that the family would want to hold on to and review again (see Figure 5). If a family gives this "keepsake" a second glance, there should be no question then if their child was screened and what the results were. It also clearly states for the family to bring the card with them to doctor and audiology appointments. By doing this, they continue to remind their primary care physician of the state EHDI program. By having families use and share these materials, they continue to showcase and spread your EHDI program's branding. The crib card also gives the family awareness of the potential for hearing loss and that, although monitoring hearing development does not replace hearing screening, it is designed to open conversation when there are concerns.

This are another tool for EHDI programs to spread their message. These days, many families are drawn to technology the latest being the QR (quick response) barcodes that you can scan with your smartphone or even a 3DS handheld game system! Watching a video is a relaxing way to receive information and capture someone's attention for a longer period of time. There are two videos—one from NCHAM and the other through Hands & Voices headquarters—that you can utilize right away without the expense of creating your own. The NCHAM video walks a family through the steps of how a baby hears to how the tests are administered. The NCHAM video can be found at http://www.infanthearing.org/videos/ index.html. The Hands & Voices Loss & Found™ video shares with a family the action steps needed after a child does not pass the screening. The video has a clean look to it, and it uses real parents who share well thought-out action phrases to inspire families to follow-up. In addition, the Loss & Found™ video can be tailored to embed your state-specific information at the end of the video. The Hands & Voices Loss & Found™ video can be found at http://www.handsandvoices. org/resources/video/index.htm

#### QR (Quick Response) Barcodes

QR is a two-dimensional matrix barcode that was first used in the auto industry to track car parts. Since then, it has become almost a standard on everything from bottles of Pepsi to the Unicef trick-or-treat box. While creating your own EHDI QR barcode may seem like an idea outside of the box, it is a clever way to reach today's technology-driven generation. Many of today's families use a cell phone

for their primary phone number, and their phone goes wherever they go. When you have your QR code at their disposal, they can quickly access and keep your information to view at their leisure. With QR codes, you can choose which information you would like to link to your code. Link to your website, display text, reply with contact information . . . there are so many possibilities!



# $\begin{array}{c} \textit{Table 4} \\ \textit{(continued)} \end{array}$

#### Social Media

State EHDI Day

When you think social media, you may automatically think Facebook or Twitter, but there are many more options. For instance, if you have a video for your program or as an action item for parents (i.e., Loss & Found<sup>™</sup> video), is it on YouTube? If a family doesn't know who you are or if they can't remember your name, what if they go to YouTube and search "hearing loss" and your state? Would they be able to find you and get information right away? In our life of drive-thrus, instant foods, and the need for instant gratification, families and providers utilize the Internet. For a family with a child who has just been diagnosed, they may be seeking information from anywhere they can get it and as soon as they can get it. So get your information out there. Whether it's a page on Facebook or a channel on YouTube, create opportunities for individuals to find and stay connected to you!

Another great marketing option is to create a governor-proclaimed EHDI day in your state. In Illinois, they use EHDI day to recognize professionals and parents that have gone above and beyond in the field. An event such as this allows you to have an open floor with eager participants and is a great way to publicly praise programs and providers that have been actively involved and are consistently meeting your EHDI program goals. This

opportunity can also be used to give an EHDI update, to network, or to ask for feedback and/or suggestions. A Parent Achievement Award can also be given during EHDI day. If you want to involve parents, you have to recognize parents—give them something to strive for and a reason to share your name and vision. Arrange for local media to cover your event and spread your focus, brand, and contact information for free!



In the midst of budget cuts, sometimes it's hard to decide what is necessary. If you're thinking of cutting out marketing materials . . . don't!

This may also be true with providers who will often receive letters or emails from you. That is why we are going to focus on branding. Branding is the process involved in creating a unique name and image for a product in the consumer's mind Through branding, you are able to create a "total package" that has an unmistakable identity.

Do they really know what you do for them? Yes, you are assisting families to get an early start by screening their child, but after their child is screened, what message do you send? What do you call yourself? Do you use the terms EHDI or Newborn Hearing Screening? I've been in meetings where I've heard providers ask, "Who's EHDI?" So when you present or share information with others, please explain to them what EHDI means (even if you think they may know). If you call yourself EHDI, then say EHDI; if you don't, then stick to what your program is called. Otherwise, it is confusing to those with whom you are meeting. Also, when you present to individuals through an interpreter, spell out EHDI and explain the acronym. Otherwise, they think there's someone in the office named "EDDIE," or that you're possibly talking about the dog from the TV show "Frasier!"

To create a total package, think about slogans. A slogan is a short, striking, or memorable phrase used in advertising. Slogans are also claimed to be the most effective means of drawing attention to one or more aspects of your brand. You want to create a "total package," so the family will remember and look to you for support if they have concerns or questions. Through your slogan, you can help a family or provider remember you and your role. Think about how many things in our society have a slogan. For example, McDonald's has, "I'm lovin' It!" Taco Bell uses, "Think outside the bun." It's essential and allows people to put two and two together. They are another way outside of our logo to "brag" about what you do in a quiet kind of way. So when we talk about marketing your program, ask yourself,

"Are we more than just our logo?" Try to think of your logo as Batman: You have Batman, but where is Robin? That's what you need to think of when it comes to logos and slogans. Remember you only have a few seconds to impress, so keep it short. Keep it to one sentence, if possible, and use easy-to-understand words.

So can it be done? Yes! EHDI programs in Texas and Wyoming both have a logo and slogan. They are clear and to the point. Once you successfully pair your logo with a slogan, you need to ensure that they are part of all the items linked to your program. This is essential to successful branding.





In the midst of budget cuts, sometimes it's hard to decide what is necessary. If you're thinking of cutting out marketing materials . . . don't! This is how you can continue to spread your logo and slogan. *Table 5* takes a look at three marketing tools and how they really are more than just "giveaways."

When all is said and done, you want a seamless delivery and memorable image. By creating a "total package," families and providers will remember you, have a clear understanding of your purpose, and will look to you for support if they have concerns or questions.



### Marketing Tools from Three EHDI Programs


#### **Ice Scrapers**

Now I bet they use these a lot in Wyoming! Simply add a witty saying, and you can tie it all together. For instance, you distribute these in a mailing to professionals inviting them to a presentation you are having about your EHDI program. You coud have the invitation read, "Let's break the ice! Come join us for an afternoon of networking, sharing, and educating." Receiving a package in the mail along with your letter will definitely get opened and is bound to create a longer-lasting impression than the letter you would typically send on its own.



#### Baby "Onesies"

This is the gift that keeps on giving! Imagine families that pass this on to future siblings, and even if they don't have that opportunity, what if they pass it on to a friend or donate it to a charity? Your brand continues to live on! In addition, Wyoming keeps getting their point across through the phrase, "Don't forget my annual hearing re-screening!" Every time that baby rolls over or even crawls away, loved ones are reminded of this action item.



#### Window Clings

Another simple, cost-effective, and limitless marketing item. The great thing about window clings is that they are easy to mail, and they can be used in high-traffic areas, such as WIC offices, pediatrician or clinic windows, on fish tanks, state vehicle windows, baby nursery windows, and even on the bathroom mirror of the hospital birthing suite. There are so many possibilities that the toughest decision will be how many to order!

#### References

Mills, H. (2000). Artful persuasion: How to command attention, change minds, and influence people. *AMACOM, American Management Association*, p. 44. New York: New York

http://www.medscape.com/features/slideshow/compensation/2014/public/overview

Early Hearing Detection and Intervention (EHDI)

# Figure 1 Patient Checklist for Pediatric Medical Home **Providers**

Patient Name:	Ongoing Care of All Infants <sup>d</sup>   Provide parents with information about hearing, speech, and language milestones   Identify and aggressively treat middle ear disease   Vision screening and referral as needed	☐ Ongoing developmental surveillance/referral ☐ Risk indicators for delayed-onset hearing loss: (If risk factors are present, refer for audiology evaluation at least once prior to age 30 months)	Service Provider Contact Information Pediatric Audiologist: Early Intervention Service Coordinator: Other:	Other:
Patient Checklist for Pediatric Medical Home Providers	Hospital-based Inpatient Screening Results (OAE/AABR)  (also Home Births)  Left ear:	Outpatient Screening Results (OAE/AABR)  Left ear:	Pediatric Audiology Evaluationb   Normal Hearing   Normal Hearing   Normal Hearing   Normal Hearing   Normal Hearing   Normal Hearing   Normal Hearing auditory history   Normal Hearing and family about communication options and assistive listening devices   Normal Hearing aids, cochlear implants, etc.)   Medical & Otologic Evaluations to recommend treatment and provide   Clearance for hearing aid fitting and monitoring   Normal Hearing aid fitting aid fitting and monitoring   Normal Hearing aid fitting aid fitting aid fitting aid fitting and monitoring   Normal Hearing aid fitting aid	Enrollment in Early Intervention (IDEA, Part C) (transition to Part B at 3 years of age)
Pa <del>l</del> Me	Birth	Before I month	Before 3 months	Before 6 months

This project is funded by an educational grant from the Maternal and Child Health Bureau, Health Resources and Services Administration, US Department of Health and Human Services.

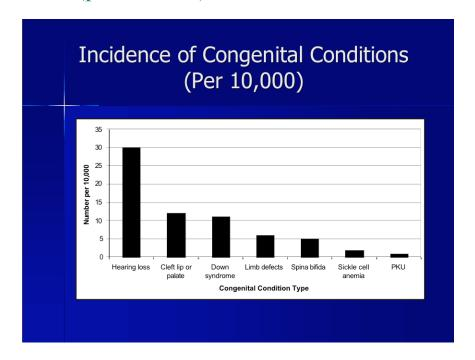




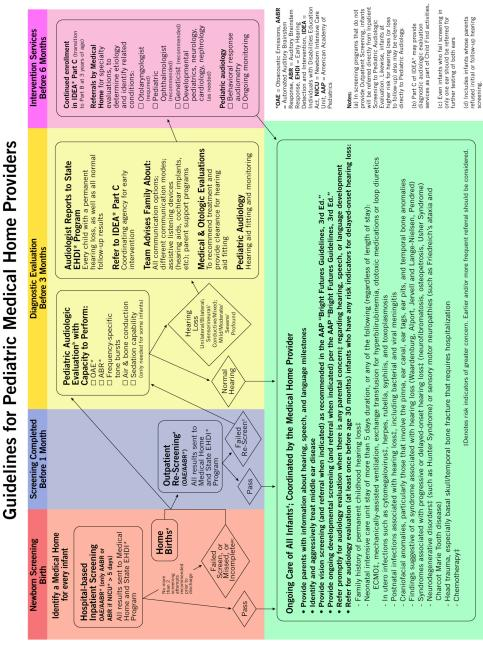
February 2010 - American Academy of Pediatrics Task Force for Improving Newborn Hearing Screening, Diagnosis and Intervention (www.medicalhomeinfo.org)



Figure 2
NCHAM Incidence of Congenital Hearing
Loss (per 10,000)



# Figure 3 EHDI Guidelines for Medical Home Providers



Early Hearing Detection and Intervention (EHDI)

February 2010 - American Academy of Pediatrics Task Force for Improving Newborn Hearing Screening, Diagnosis and Intervention (www.medicalhomeinfo.org



# Figure 4 EHDI Roadmap (front and back)

#### Illinois Early Hearing Detection & Intervention (EHDI)

#### Next Steps

Your child has a confirmed hearing loss. A copy of these results will be sent to your child's primary care provider and the Illinois Department of Public Health. Please talk with your child's primary care provider for further assistance.

# EHDI ROADMA

#### Test Results

No hearing loss	
Mild	
Moderate	
Moderately Severe	
Severe	
Profound	

#### The next steps are:

- Enrollment in Early Intervention (EI). Contact EI for your local Child & Family Connections (CFC) office 1-217-782-1981
- Enrollment with Division of Specialized Care for Children (DSCC). Contact DSCC for your regional office 1-800-322-3722
- Receive an evaluation by an ENT specialist (Ear, Nose and Throat doctor)
- Contact Guide By Your Side for family support 1-866-655-4588
- Call to receive the free "Children and Hearing Loss" notebook from CHOICES for Parents 1-866-733-8729
- ☐ Discuss the use of personal amplification options with an Audiologist with experience in working with infants
- Learn more about communication www.communicationwithyourchild.org

#### No Later Than 6 Months

☐ Enroll in Early Intervention\* services with providers that have experience serving children who have a hearing loss

\*Children who participate in early intervention prior to six months of age can have age appropriate skills by preschool.

Regular visits with your Audiologist and medical providers

Evaluations to discuss with your baby's physician (Medical your par Home):

- ☐ Ophthalmologist (eye specialist)
- ☐ Genetic Specialist
- □ Other Medical specialists (for example: heart, develop-ment, kidney, etc.)

For assistance finding audiology

providers in your area, please cal the Division of Specialized Care for Children toll-free at

1-800-322-3722

#### Here to Help

Illinois Early Hearing Detection and Intervention

- Illinois Department of Public Health
  1-217-782-4733
- Email: dph.newbornhearing@illinois.gov
- UlC/Division of Specialized Care for Children 1-800-322-3722
   Email: ilsound@uic.edu
- EHDI website

www.illinoissoundbeginnings.org Division of Specialized Care for Children (DSCC)

- 1-800-322-3722 www.uic.edu/hsc/dscc

Hearing & Vision Connections (HVC): • 1-877-731-8184

- www.morgan.k12.il.us/isd/hvc
- Early Intervention (EI):
- www.dhs.state.il.us/e
- Guide By Your Side (GBYS):
- 1-866-655-4588 or 1-224-343-1873
- www.ilhandsandvoices.org/GBY

Child's Name: Mother's Name: Date of Birth: Birth Hospital

Congratulations! As a parent of a precious baby, you have a wonderful journey ahead. The fact that your child has a hearing loss is only one part of that journey.



Parents have lots of dif-ferent feelings when they find out their child has a hearing loss. There are so many questions about what to expect and what

what to expect and what to do next. Remember that parenting is always a journey taken one step at a time. You already know how to love, cuddle and comfort your baby. What will be new for you is learning about hearing

There are lots of people and organizations Your Doctor
 An Audiologist
 Schools and Other Programs

- Parent Groups

One of the most amazing things your child will learn in his or her lifetime is language. Children who are deaf or hard of hearing communicate in many ways, but just like hearing children, it is best if they start when they are very young.

Children who get help before six months of age can often learn language at the same pace as hearing children. They can do well in school and become whatever they want when they grow up. Their success depends on getting timely care from family members and professionals.

As a parent, you do not want your child to miss out on anything! Right now is your time to start. Learn more about communication and how to get the best help for

#### Statewide Resources

UIC - Division of Specialized Care for Children (DSCC) (800) 322-3722 www.uic.edu/hsc/dscc - DSCC can help families arrange, coordinate and pay for their child's specialized medical treatment when the child has an eligible medical condition and certain financial criteria are met.

Illinois Early Intervention (EI) (217) 782-1981 www.dhs.state.il.us/ei - El's mission is to assure that families who have children, birth to three, with diagnosed disabilities, developmental delayes or substantial risk of significant delayer secolive resources and support that assist them in maximizing their child's development, while respecting the diversity of families and communities.

All Kids 1-866-4-OUR-KIDS (1-866-468-7543) or (877) 204-1012 (TTY) www.allkidscovered.com - The All Kids program offers Illinois uninsured children comprehensive healthcare.

CHOICES for Parents (868) 733-8729 www.choicesforparents.org - CHOICES for Parents helps families locate resources and connect with appropriate programs for families with children who have a hearing loss.

Guide By Your Side (GBYS) (866) 655-4588 www.ilhandsandvoices.org/GBYS - GBYS matches families with trained Parent Guides who also have children with a hearing loss. The Parent Guides provide unbiased emotional support and resources.

Hearing and Vision Connections (HVC) (877) 731-8184 www.morgan.k12.ii.us/isd/hvc/ - HVC is a statewide training and technical assistance program regarding infants and toddlers who are deaf, hard of hearing or visu-

Illinois Deaf and Hard of Hearing Commission (IDHHC) (217) 557-4495 www.idhhc.state.il.us - IDHHC works to advance the interests of all fillinois citizens with a hearing loss by advocating for systemic improvements, promoting cooperation and coordination among entities serving people who are deaf and hard of hearing and disseminating information to eliminate negative stereotypes surrounding hearing loss.

Illinois Hands & Voices (ILH&V) (877) 533-5279 www.ilhandsandvoices.org - A parent-driven, non-profit organization dedicated to supporting families that have children who are deaf and hard-of-hearing without a bias toward communication modes or methodologies.

#### Illinois Service Resource Center (ISRC)

(847) 559-0110 www.isrc.us/ - ISRC provides training, technical assistance and resources for parents and educators of students who have a hearing loss and behavioral/emotional challenges.



43.10 (09/10) The University of Illinois at Chicago

National Resources

Family-friendly websites where you can learn more about hearing loss and what you

www.babyhearing.org www.cdc.gov/ncbddd/ehdi/CDROM www.communicatewithyourchild.org www.handsandvoices.org www.infanthearing.org

www.ncbegin.org www.nidcd.nih.gov/healt www.raisingdeafkids.org

# Figure 5 Crib Card Used in Birthing Hospitals (front and back)

Infar	nt's Name:			DOB:		
Mot	her's Name:_					
A he	earing screeni	ing usir	-	ted ABR or OAE was com	•	
A F/AN			to	r your infant. Test results indic	ated:	
	RIGHT EAR:			LEFT EAR:		
	Passed			Passed		
TO FOR	Did not po	ss and	further	Did not pass and further		
	testing is needed.			testing is needed.		
			be completed g is required.	Testing could not be comp and further testing is requ		
	Please call			to schedule an appointment.		
- D	An appointmen	nt has b	een scheduled	for you at a.m./	/ <b>Q</b> p	.m.,
Please take this card with you	(DATE)			BOCATION		
to your baby's doctor and						
				Early Hearing Detection & Intervention  e-mail: Ilsound@ulc.edu	n Progr	rom a
For more information or assistance in locating	ng follow-up service www.illinois	soundb	eginnings.org	Early Hearing Detection & Intervention  e-mail: Ilsound@ulc.edu	_	
For more information or assistance in locatin 1-800-322-3722   Your Baby's Hearing	ng follow-up service www.illinois	soundb	eginnings.org	Early Hearing Detection & Intervention  e-mail: Ilsound@uic.edu  ST - BIRTH TO 3 YEARS O	_	
For more information or assistance in locatin 1-800-322-3722   Your Baby's Hearing BIRTH TO 3 MONTHS	g Develor	omer	nt Checklis	Early Hearing Detection & Intervention  e-mail: Ilsound@uic.edu  ST - BIRTH TO 3 YEARS O	F AG	BE .
For more information or assistance in locatin 1-800-322-3722   Your Baby's Hearing BIRTH TO 3 MONTHS Reacts to loud sounds. Is soofhed by your volce.	g Develop	omer	nt Checklis  10 TO 15 MON  Plays with ow Points to or is	Early Hearing Detection & Intervention  e-mail: Ilsound@ulc.edu  ST - BIRTH TO 3 YEARS O  THS  In voice, enjoying the sound and feel of it.	F AG	E
For more information or assistance in locatin 1-800-322-3722   Your Baby's Hearing BIRTH TO 3 MONTHS  Reacts to loud sounds.  Is soothed by your voice.  Turns head to you when you speak.	g Develop	omer	nt Checklis  10 TO 15 MON  Plays with ow  Points to or le	Early Hearing Detection & Intervention  de-mail: Ilsound@ulc.edu  ST - BIRTH TO 3 YEARS O  THS  In voice, enjoying the sound and feel of it.  olds at familiar objects or people when to so.	F AG	NO D
Your Baby's Hearing  BIRTH TO 3 MONTHS  Roads to loud sounds.  Is soothed by your voice.  Turns head to you when you speak.  It is wakened by loud voices and sounds.	g Develor	omer	nt Checklis  To To 15 Mon  Plays with aw  Points to or le asked to d  Imitates simp single wor	Early Hearing Detection & Intervention  de-mail: Ilsound@ulc.edu  st - BIRTH TO 3 YEARS O  THS  In voice, enjoying the sound and feel of it.  olds at familiar objects or people when  to so.  le words and sounds; may use a few  dis meaningship.	YES	NO D
For more information or assistance in locatin  1-800-322-3722  Your Baby's Hearing  BIRTH TO 3 MONTHS  Reacts to loud sounds  Is soothed by your volce.  Turns head to you when you speak.  Is awakened by loud volces and sounds.  Smiles when spoken to.	g Develop	omer	nt Checklis  To To 15 Mon  Plays with aw  Points to or le asked to d  Imitates simp single wor	e Early Hearing Detection & Intervention  e-mail: Ilsound@uic.edu  ST - BIRTH TO 3 YEARS O  THS  In voice, enjoying the sound and feel of it. to sook at familiar objects or people when to soo.  be words and sounds, may use a flow	F AG	NO D
Your Baby's Hearing  SERTH TO 3 MONTHS  Blacks to loud sounds.  I turns head to you when you speak.  I to sowdaned by loud votes and sounds.	g Develop	omer	nt Checklis  To To 15 Mon  Plays with aw  Points to or le asked to d  Imitates simp single wor	Early Hearing Detection & Intervention  e-mail: Ilsound@uic.edu  ST - BIRTH TO 3 YEARS O  THS  In voice, enjoying the sound and feel of it. to so, only one of sound and feel of it. to so, on the when one of sound and sounds, may use a few risk meaningfully.  It like peek-a-boo and pat-a-cake.	YES	NO D
For more information or assistance in locatin  1-800-322-3722  Your Baby's Hearing  BIRTH TO 3 MONTHS  Reads to loud sounds.  It is soothed by your voice.  It turns head to you when you speak.  It was a sould be sound sounds.  Somiles when spoken to.  Seems to know your voice and quiets down  3 TO 6 MONTHS	g Develop  YES  In if crying.	omer	nt Checklis  10 TO 15 MON  Plants to or le asked to de  imitales arriged wor  Entyps games  15 TO 18 MON  Follows simple	Early Hearing Detection & Intervention  e-mail: Ilsound@uic.edu  St - BIRTH TO 3 YEARS O  THS  In voice, enjoying the sound and feel of it. to so, to so the mail of the sound and feel of it. to so, to so the words and sounds; may use a few dis meaningfully: to like peek-a boo and pat-a-cake.  THS  to directions, such as "atve me the ball".	YES U	NO D
For more information or assistance in locatin  1-800-322-3722  Your Baby's Hearing  BIRTH To 3 MONTHS  Reacts to loud sounds.  Is soothed by your voice.  Items head to you when you speak.  Is awakened by loud voices and sounds.  Smiles when spoisen to.  Seams to know your voice and quiets down  3TO 6 MONTHS  Looks upward or turns toward a new sound.	g follow-up service www.Illinois  g Develop YES unif crying  YES d.	omer No	nt Checklis  10 TO 15 MON  Plays with on Plays with on Points to or is existed to d minutes single sur- graph wo Enjoys game  15 TO 18 MON Follows single Uses words	Early Hearing Detection & Intervention  de-mail: Ilsound@uic.edu  st - BIRTH TO 3 YEARS O  THS  In voice, enjoying the sound and feel of it.  obs at familiar objects or people when  to so.  le words and sounds; may use a few  dats meaningslift, is a like peek-a boo and pat-a-cake.  THS  le directions, such as "give me the ball".  hea/she has learned offism.	YES	NO O
For more information or assistance in locatin  1-800-322-3722  YOUR Baby's Hearing  BIRTH TO 3 MONTHS  Reads to loud sounds.  Is soofhed by your voice.  It may head by your voice and sounds.  Is awakened by loud voices and sounds.  Smiles when spoken to.  Seems to know your voice and quiets down  3TO 6 MONTHS  Looks upward or hims toward a new soun.  Responds to "no" and changes in tone of w	g Develop  YES  In if crying.	omer NO	nt Checklis  10 TO 15 MON Plotys with ow Points to or le stated to d imitates simple single wore Enjoys games  15 TO 18 MON Pollows simple Uses 2-3 word Use	Early Hearing Detection & Intervention  e-mail: Ilsound@uic.edu  ST - BIRTH TO 3 YEARS O  THS  In voice, anjoying the sound and feel of it. to so, to so that intervention of so, to so the words and sounds; may use a few dis meaningfully.  Is tike peek-a-boo and pat-a-cake.  THS  Is directions, such as "give me the ball". he/she has learned of the doot//ask for things.	YES	NO O
For more information or assistance in locatin  1-800-322-3722  Your Baby's Hearing  BIRTH TO 3 MONTHS  Reacts to loud sounds.  Is soofhed by your voice.  Turns head by your when you speak.  Is ownleaned by loud voices and sounds.  Smiles when spoiken to.  Searns to know your voice and quiets down  To 6 MONTHS  Looks upward or hums toward a new sound  Institute histher own voice.	g follow-up services www.illinois  g Develop YES  uniforying  TES  d.	omer No	nt Checklis  10 TO 15 MON  Plays with on Plays with on Points to or is existed to d minutes single sur- graph wo Enjoys game  15 TO 18 MON Follows single Uses words	Early Hearing Detection & Intervention  e-mail: Ilsound@uic.edu  ST - BIRTH TO 3 YEARS O  THS  In voice, anjoying the sound and feel of it. to so, to so that intervention of so, to so the words and sounds; may use a few dis meaningfully.  Is tike peek-a-boo and pat-a-cake.  THS  Is directions, such as "give me the ball". he/she has learned of the doot//ask for things.	YES	NO O
For more information or assistance in locatin  1-800-322-3722  Your Baby's Hearing  BIRTH TO 3 MONTHS  Reads to loud sounds.  Is to soothed by your voice.  Iturns head to you when you speak.  Is ownshaned by loud voices and sounds.  Smiles when spoken to.  Sams to know your voice and quiets down  310 6 MONTHS  Looks upward or turns toward a new soun  Responds to "no" and changes in tone of w  Intritites fesher own voice.	g Develop  YES  In if crying.	omer	nt Checklis  10 TO 15 MON Plotys with ow Points to or le stated to d imitates simple single wore Enjoys games  15 TO 18 MON Pollows simple Uses 2-3 word Use	Early Hearing Detection & Intervention  e-mail: Ilsound@uic.edu  e-mail: Ilsound@uic.edu  st - BIRTH TO 3 YEARS O  THS  us voice, enjoying the sound and feel of it.  sols at familiar objects or people when  to so.  to words and sounds, may use a few  dis meaningfully.  It like peak-a-boo and pat-a-cake.  THS  le directions, such as "give me the ball".  harhe has learned directions, such as says me the ball".  abrile has learned off a smitness to talk about / cak for things.  20 words.	YES	NO O
For more information or assistance in locatin  1-800-322-3722  Your Baby's Hearing  BRRH TO 3 MONTHS  Reads to loud sounds.  Is soothed by your voice.  I turns head to you when you speak.  Is the soulkened by loud voices and sounds.  Seams to know your voice and quiets down  3TO 6 MONTHS  Looks upward or turns toward a new soun.  Responds to "no" and changes in tone of we limitates his/her own voice.  Enjoys rattles and other toys that make soun.  Bagins to repeat sounds (a., "ooth, adh, be.  Bogins to repeat sounds (a., "ooth, adh, be.	g Develop  YES  In if crying.	omer No	nt Checklis  To 15 MON  Plays with on  Plays word  Intides simp  Inglis word  It see word  It was	Early Hearing Detection & Intervention  e-mail: Ilsound@uic.edu  e-mail: Ilsound@uic.edu  st - BIRTH TO 3 YEARS O  THS  In voice, enjoying the sound and feel of it.  sols of familiar objects or people when to so.  the words and sounds; may use a few dis meaningfelity.  It like peak-a-boo and pat-a-cake.  THS  for directions, such as "give me the ball".  hea/the lans formed after.  rd sentences to talk about/ask for things.  TO words.  THS  simple 'yes-no' questions	YES	NO D
For more information or assistance in locatin  1-800-322-3722  Your Baby's Hearing  BIRTH TO 3 MONTHS  Roads to loud sounds.  It may be your volce.  It may be your volce.  It may be your volce and sounds.  Sermis when spoken to.  Seems to know your volce and quiets down  3TO 6 MONTHS  Looks upward or hums toward a new sound  Responds to "no" and changes in tone of w  Irritates his/her own volce.  Enjoys ruttles and other toys that make sou  Begins to repeat sounds is., "ooth, oth, be  Becomes scared by a loud volce.	g Develop  YES  In if crying.  WYS  d.  In order.  In o	omer No	nt Checklis  10 TO 15 MON  Plays with on Points to or it edited to d mittles single wor Enjoys game  15 TO 18 MON  Follows single Uses words it Uses 2-3 wor knows 10 to 1  18 TO 24 MON Understands ("Are you it	Early Hearing Detection & Intervention  e-mail: Ilsound@uic.edu  st - BIRTH TO 3 YEARS O  THS  In voice, enjoying the sound and feel of it.  ols of familiar objects or people when  to so.  le words and sounds, may use a few  dis meaningfully.  Is tike peek-a-boo and pat-a-cake.  THS  is directions, such as "give me the ball".  harshe has learned often.  di sentences to talk about /ask for things.  VTHS  simple Tyes-not' questions  hungry".	YES YES	NO DO
For more information or assistance in locatin  1-800-322-3722   ▼  Your Baby's Hearing  BIRTH TO 3 MONTHS  Reacts to loud sounds.  Is soothed by your voice.  Turns head to your when you speak.  Is swakened by loud voices and sounds.  Smiles when spoisen to.  Seams to know your voice and quiets down  3 TO 6 MONTHS  Looks upward or turns toward a new sound  Responds to "no" and changes in tone of virillates higher own voice.  Enjoys traffics and other toys that make sou  Begins to repeat sounds (i.e., "oob, ash, bo  Becomes soured by a loud voice.  5 TO 10 MONTHS	g follow-up service www.illinois  g Develop  YES  d	omer No	nt Checklis  To 15 MON  Plays with on Plays years  IS TO 18 MON Follows simpl Uses words it Uses 2-3 word Nows 10 to 1  IS TO 24 MON Understands ("Are you' Understands ("Are you' Understands ("Are you' Understands	Early Hearing Detection & Intervention  e-mail: Ilsound@uic.edu  e-mail: Ilsound@uic.edu  e-mail: Ilsound@uic.edu  e-mail: Ilsound@uic.edu  THS  In voice, enjoying the sound and feel of it. ooks at familiar objects or people when to set familiar objects or people when the meaningshifty.  It is peel-a-boo and pat-a-cake.  THS  is directions, such as "give me the ball". hea/she has learned often.  d sentiences to talk about/ask for things.  THS  stripple "yes-no" questions  stripple privase ("in the cup", "str down").	YES YES	NO DO DO NO
For more information or assistance in locatin  1-800-322-3722  Your Baby's Hearing  BIRTH TO 3 MONTHS  Reacts to loud sounds.  Is soothed by your voice.  Itums head to you when you speak.  Is soothed by your voice.  It sowhead by your voice and sounds.  Smiles when spoken to.  Seems to know your voice and quiets down  3 TO 6 MONTHS  Looks upward or turns toward a new sound  Responds to "no" and changes in tone of w Intritates hisher own voice.  Enjoys rathes and other toys that make sou  Begins to repeat sounds (a., "toch, ach, bo  Becomes scared by a loud voice.  4 TO 10 MONTHS  Responds to hts/fer own name, telephone  tringing, someone's voice, even when no	g follow-up service www.illinois  g Develop YES d	NO	nt Checklis  10 TO 15 MON  Floys with on Points to re it estack to d  imitates simple simple simple words  15 TO 18 MON  Uses 2-3 words  Knows 10 to 1  18 TO 24 MON  Understands  ("Are you") Understands  Friego being  Understands  I have so to to the destination of the common to to the common to	Early Hearing Detection & Intervention  e-mail: Ilsound@uic.edu  e-mail: Ilsound@uic.edu  e-mail: Ilsound@uic.edu  e-mail: Ilsound@uic.edu  THS  In voice, enjoying the sound and feel of it. ooks at familiar objects or people when to set familiar objects or people when the meaningshifty.  It is peel-a-boo and pat-a-cake.  THS  is directions, such as "give me the ball". hea/she has learned often.  d sentiences to talk about/ask for things.  THS  stripple "yes-no" questions  stripple privase ("in the cup", "str down").	YES O	NO DO
For more information or assistance in locatin  1-800-322-3722  Your Baby's Hearing  BIRTH TO 3 MONTHS  Reads to loud sounds.  Is to southed by your voice.  Turns head to you when you speak.  Is awakened by loud voices and sounds.  Smiles when spoken to.  Sams to know your voice and quiets down 370 6 MONTHS  Looks upward or heres toward a new sound relates the her own voice.  Engoys rather own voice.  Engoys rather own voice.  Begins to repeat sounds (i. a., "ooh, adh, be becomes soured by a loud voice.  TO 10 MONTHS  Responds to hisrher own name, telephone migning, someone's voice, even when no knows you someone's voice, even when no knows works for common hings (oup, hot hings) (oup, hot hings	g follow-up service www.illinois  g Develop YES d	omer No	nt Checklis  10 TO 15 MON  Plays with on Points to re it edited to distance to the straight work  Entroys game.  15 TO 18 MON  Follows simple Uses works  Knows 10 to 1  18 TO 24 MON  Understands  Free you Understands  Entroys being Points to pick.	Early Hearing Detection & Intervention  de-mail: Ilsound@uic.edu  e-mail: Ilsound@uic.edu  e-mail: Ilsound@uic.edu  THS  In voice, enjoying the sound and feel of it.  obs at familiar objects or people when  to so.  le words and sounds; may use a few  dat meaningful;  s like peek-a-boo and pat-a-cake.  THS  is directions, such as "give me the ball".  hearshe has learned office.  d sentiences to talk about/ask for things.  O'D words.  THS  straple "yes-no" questions  hungry",  straple phrases ("in the cup", "stil down").  rood to.  NTHS  NTH	YES YES	NO DO NO DO NO NO NO
For more information or assistance in locatin  1-800-322-3722  Your Baby's Hearing  BIRTH TO 3 MONTHS  Roads to loud sounds.  Is to southed by your voice.  Turns head to you when you speak.  Is awakened by loud voices and sounds.  Smiles when spoken to.  Sams to know your voice and quiets down 3TO 6 MONTHS  Looks upward or hurns toward a new sound.  Responds to "no" and changes in tone of w. Imitates his/her own voice.  Enjoys rathes and other toys that make sou.  Begins to repeat sounds (i. a., "ooh, adh, bo Becomes sourad by a loud voice.  6TO 10 MONTHS  Responds to his/her own name, telephone migng, someone's voice, even when not know soungs; "Dye-bye").  Makes babbling sounds, even when alone.  Makes babbling sounds, even when alone.	g Develop  YES  and a special	NO NO NO	nt Checklis  To 15 MON  Floys with on  Points to re it existed to desired to	Early Hearing Detection & Intervention  e-mail: Ilsound@uic.edu  st - BIRTH TO 3 YEARS O  THS  In vaice, enjoying the sound and feel of it.  sols of familiar objects or people when to so.  the words and sounds; may use a few dis meaningfelity.  It like posk-a-boo and pat-a-cake.  THS  for directions, such as "give me the ball", hearther has formed offsen.  THS  strippio Tyes-no" questions hungry!", strippio T	YES YES	NO NO
For more information or assistance in locatin  1-800-322-3722  Your Baby's Hearing  BIRTH TO 3 MONTHS  Reads to loud sounds.  Is to southed by your voice.  Turns head to you when you speak.  Is awakened by loud voices and sounds.  Smiles when spoken to.  Sams to know your voice and quiets down 370 6 MONTHS  Looks upward or heres toward a new sound relates the her own voice.  Engoys rather own voice.  Engoys rather own voice.  Begins to repeat sounds (i. a., "ooh, adh, be becomes soured by a loud voice.  TO 10 MONTHS  Responds to hisrher own name, telephone migning, someone's voice, even when no knows you someone's voice, even when no knows works for common hings (oup, hot hings) (oup, hot hings	g follow-up service www.Illinois  g Develop  YES  d.  orice.	NO NO NO	nt Checklis  10 TO 15 MON  Plays with on Points to reit editories  Interest of the state of the	Early Hearing Detection & Intervention  de-mail: Ilsound@uic.edu  e-mail: Ilsound@uic.edu  e-mail: Ilsound@uic.edu  THS  In voice, enjoying the sound and feel of it.  obs at familiar objects or people when  to so.  le words and sounds; may use a few  dat meaningful;  s like peek-a-boo and pat-a-cake.  THS  is directions, such as "give me the ball".  hearshe has learned office.  d sentiences to talk about/ask for things.  O'D words.  THS  straple "yes-no" questions  hungry",  straple phrases ("in the cup", "stil down").  rood to.  NTHS  NTH	YES YES	NO NO

If you have concerns regarding your child's hearing, contact your primary care physician. If you would like assistance finding an audiologist, you may contact: Division of Specialized Care for Children at 1-800-322-3722.

